

The Global DEI Census

2023 Interim Findings

In partnership with:
























Contents

About

Acknowledgements	3
Executive summary	4
Methodology	5

Main findings

Appendix	19
Top 10 take-outs	18
Mental health	17
Disability	16 17
Sexual orientation	15
Ethnicity	14
Gender	13
The people who live the worst experiences	10
A world of differences	7















Executive summary Methodology

A world of differences

People living the worst experiences

Gender

Ethnicity

Sexual orientation

Acknowledgements

In total, WFA counted on the support of more than 160 associations operating at global, regional and local level. That makes this effort the single biggest collaboration in the history of the global marketing industry.

The output is in-depth insight into the lived experiences of nearly 13,000 people across our industry, insights that will enable us to drive change.

To all those who partnered with us and to all those who responded to the survey, we are incredibly humbled and grateful.























































































































































iab.



















JPA



















































































Executive summary Methodology

A world of differences

People living the worst experiences

Gender **Ethnicity** Sexual orientation

Disability

Mental health

Executive summary

This report provides detailed insight into the state of inclusion and diversity in the global marketing industry. It covers all protected characteristics - race, national or ethnic origin, colour, religion, age, gender, sexual orientation, gender identity or expression, family status or disability - as well as positions, salary and most importantly, lived experiences in the workplace. Here are our main findings:

- 1 in 7 still say they would leave our industry on account of a lack of diversity and inclusion. This rises to 1 in 6 for women and LGBQ+, 1 in 5 for ethnic minorities and 1 in 4 for disabled respondents.
- 72% of respondents recognise efforts are being made. But this figure varies across countries. 87% recognised efforts in US and Canada. Just 49% in Japan.
- 1 in 2 respondents say things have improved. But the level of positive sentiment depends on where you work. 7 in 10 agree in Spain and Brazil, just 3 in 10 agree in Sweden, Poland and Japan. People in senior positions were more likely to say things have improved (58%) compared with managers (49%) and junior staff (42%).
- Critically we haven't moved the needle on inclusion, according to Kantar's Inclusion Index. In 2021, Kantar's inclusion score was 64%; now it is 63%.
- Women, LGBQ+, ethnic minority and disabled respondents still have worse experiences than their counterparts.
- The worst experiences by far are reported by disabled respondents.
- The most common forms of discrimination are still around age, gender and family status.
- Women and ethnic minorities feel underrepresented in senior positions. Men are twice as likely to be in C-suite positions.
- Mental health is a big issue. 42% feel stressed and anxious at work.





1 in 7

say they would consider leaving their company and the industry on the basis of a lack of diversity and inclusion



It's glass half empty, half full. We are not hugely surprised to see no measurable change across the global industry in just two years because the challenges are so deep-rooted and systemic. They take time to overcome. But the first step is building awareness of the problem. We may not have moved the needle globally but industry efforts are visible. We need double down and stay the course. In time, our efforts will be rewarded with more diverse, equitable and inclusive workplaces where the best talent will flock."



Stephan Loerke **WFA CEO**

A world of differences

Gender

Methodology



2023 survey

Executive summary Methodology

Online survey commissioned to Kantar and conducted in March-April 2023.



Nearly 13,000 respondents giving us detailed insight into people's lived experiences from across our industry globally.

This is not a census in the strict sense of the word. Given the sensitivity of asking questions about people's identity, such a survey must be anonymous and voluntary.



Across 91 countries

A broader reach of markets in 2023, making this a truly global census.



In-depth analysis into 33 very different markets

The survey was available in local languages and in English in Argentina, Brazil, Canada, Finland, Germany, Greece, Hong Kong, SAR, Italy, Ireland, India, Japan, Malaysia, New Zealand, Netherlands, Norway, Pakistan, Philippines, Poland, Portugal, Singapore, Slovenia, South Africa, Spain, Sweden, Switzerland, Turkey, the Gulf Cooperation Council (Bahrain, Kuwait, Oman, Qatar, Saudi Arabia, UAE), and the USA.

This survey was conducted in parallel with the UK All In Census, whose results are being reported separately in the UK.



Covering representation and people's experiences at their companies









Gender

Age

Race & ethnicity

Sexuality







Disability

Sense of belonging **Experience of negative** behaviours Discrimination

Mental health

Executive summary Methodology

A world of differences

People living the worst experiences

Gender

Ethnicity

Gender

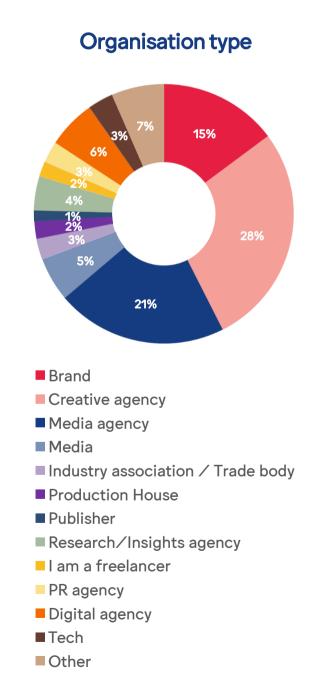
Sexual orientation

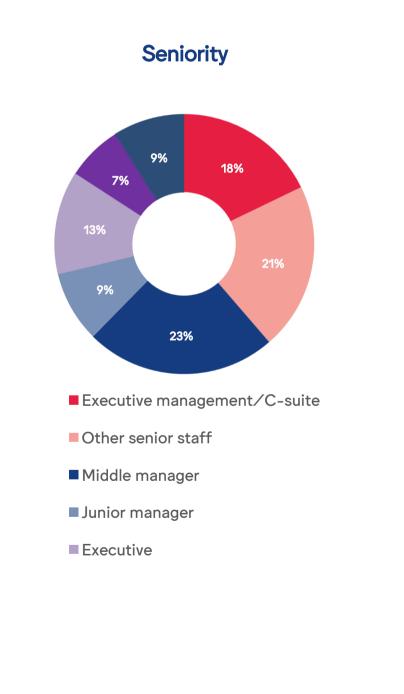
Disability

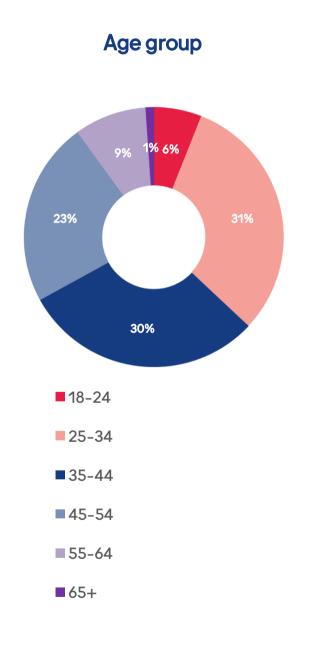
Mental health

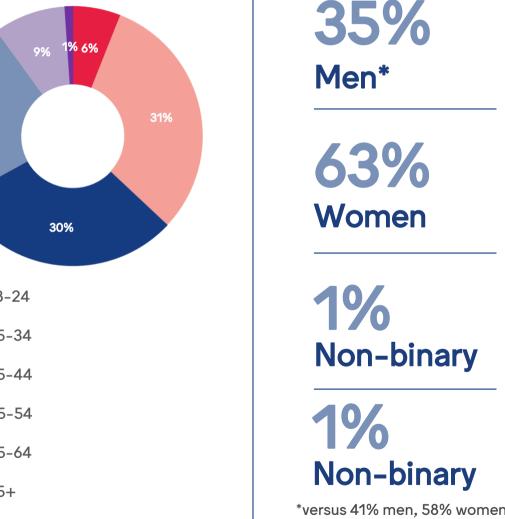
Methodology

The respondents represent different levels of seniority and include agencies, media owners and advertisers. There was no statistically relevant differences between organisation types for all findings. The survey skews towards women but industry data shows women to be in the majority.**











Disability

Sexuality

disabled respondents

vs 7% in 2021 and 15% in global population

^{*}versus 41% men, 58% women and 1% non-binary in 2021

^{**} WPP report 58% female employees, Havas 57%, dentsu 53%.

People living the worst experiences

Gender

Ethnicity Sexu

Sexual orientation

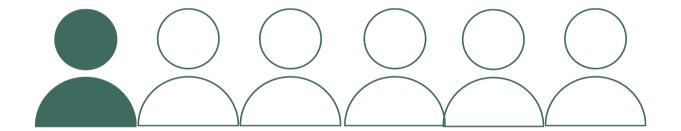
Disability

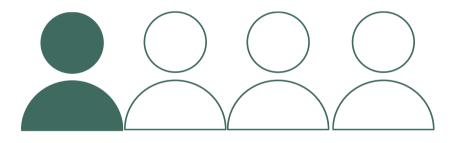
Mental health

1 in 7 people still say they would leave our industry on the basis of a lack of diversity, equity and inclusion

The overall figure remains the same as that found by the first Global Census on DEI in 2021 despite all the efforts that companies have made to increase diversity, retain talent and improve their appeal to potential employees around the world. The picture is similar at company level, highlighting a lack of company action risks undermining industry DEI initiatives.

This rises to...





1 in 6 for women and LGBQ+

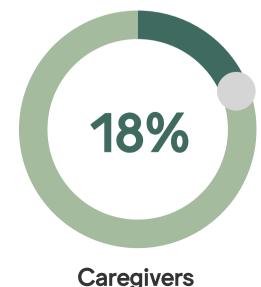
1 in 5 for ethnic minorities

1 in 4 for disabled respondents

Younger professionals (25–34 years) and caregivers are also slightly more likely to leave than the global average (18% vs 14%).







A world of differences

Respondents recognise efforts are being made

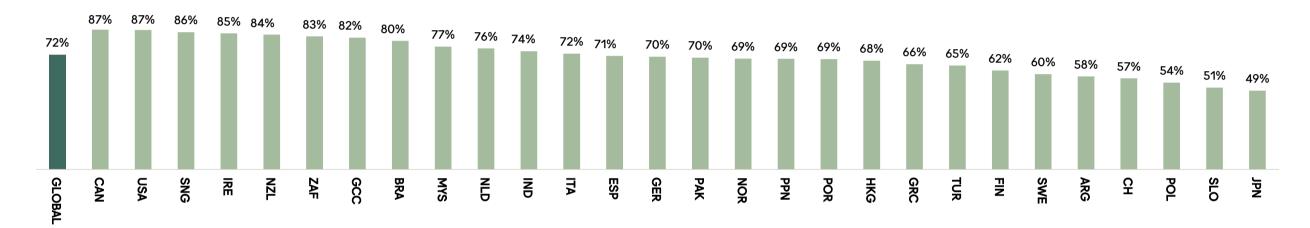
72% said their company is actively taking steps to be more diverse and inclusive. 1 in 2 say things have improved in the past two years but 3 in 10 say said things were the same. However there is a wide variation between countries and between groups within each market.

Executive summary Methodology

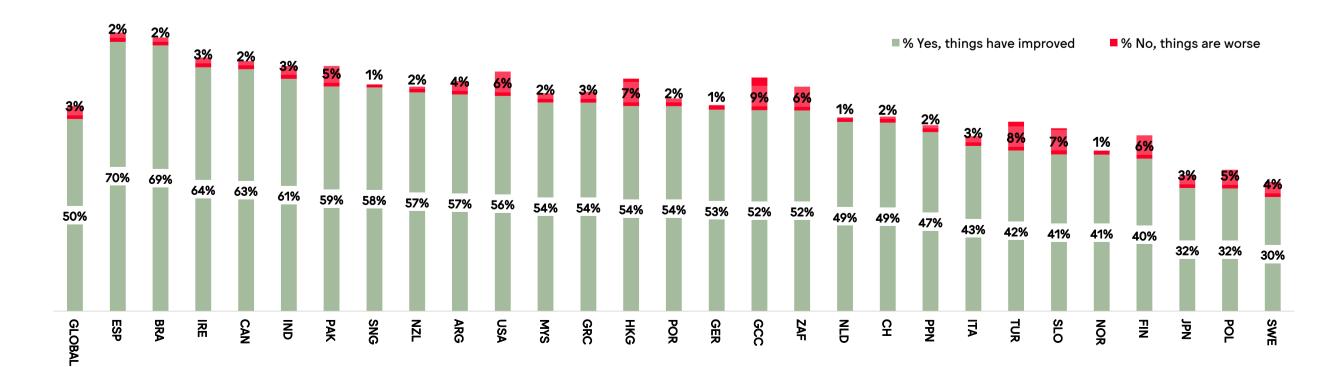
Do you believe that your company is actively taking steps to be more diverse and inclusive?

Those who answered 'yes', by market

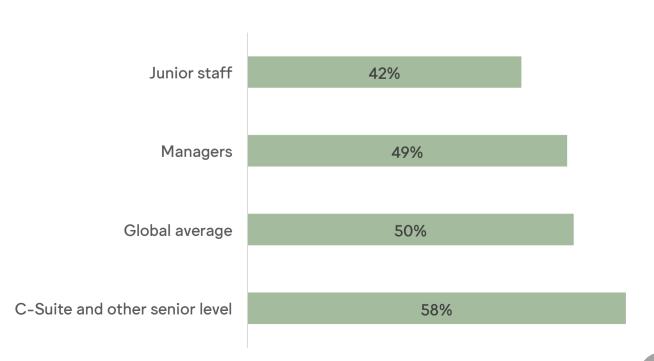
People living the worst experiences



Over the past two years, do you believe things have improved in terms of the industry being more diverse and inclusive?



Respondents agreeing that things have improved, by seniority level

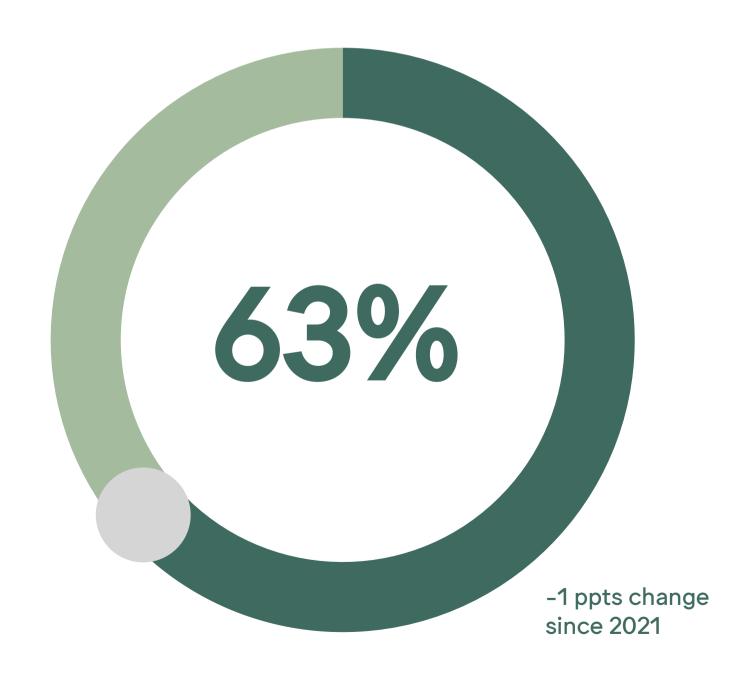


Gender

Critically, we haven't moved the needle on inclusion

The overall level of inclusion, calculated on the basis of answers to questions about a respondent's sense of well-being, an absence of discrimination and a presence of negative behaviours was almost identical to 2021.

Global DEI Census Inclusion Index Score 2023





Executive summary Methodology

A world of differences People living the worst experiences

Gender

Disability

Mental health

The most common forms of discrimination reported are still around age, gender and family status

Age



experience discrimination due to their age



of those aged 55-64 said they personally experienced age discrimination. The same is true of 12% of those aged 18-24



agree age can hinder one's career at their company (versus 12% who says age advantages career)

Gender



experience discrimination due to gender



36% of women who have taken parental leave in the last 5 years say taking parental leave has disadvantaged their career (compared to 8% of men)

Family responsibilities*



experience discrimination due to their family status



Of parents say family responsibilities hinder one's career. The same is true of 41% of women and 39% of caregivers.

^{*}Family responsibilities includes if respondents have responsibilities for children or other caregiver responsibilities, i.e. they look after or give help or support to anyone because they have a long-term physical or mental health condition or illness, or problems related to old age, etc.

People living the worst experiences

Gender

Sexual orientation

Disability

Mental health

Women, LGBQ+, ethnic minority and disabled respondents still have worse experiences than their counterparts

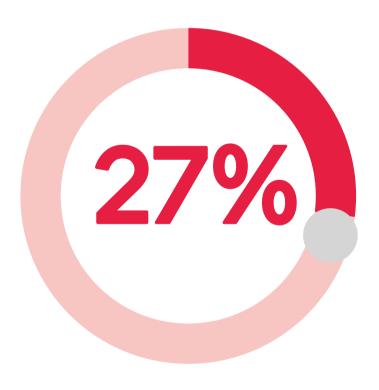
Women, disabled and ethnic minority respondents are all more likely to say they are unfairly spoken over, undervalued compared to colleagues of equal competence, bullied or made to feel uncomfortable in the workplace. Disabled respondents reported living the worst work experiences (45% versus 67% non-disabled).



of women are more likely to say they are unfairly spoken over. The same is true for 39% of disabled respondents and 30% for ethnic minority respondents.



Of ethnic minority respondents are more likely to say they feel undervalued compared to colleagues of equal competence. The same is true for 31% of women and 42% of disabled respondents.



Of disabled respondents report being bullied, undermined or harassed. A world of differences People living the worst experiences

Gender

Ethnicity Sexu

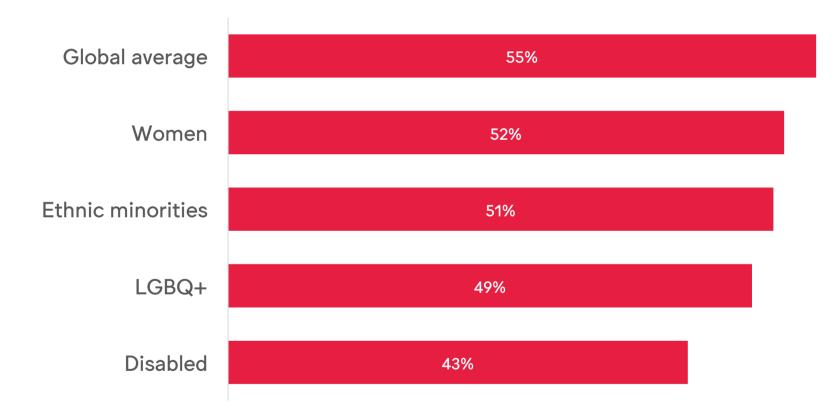
Disability

Mental health

Key groups are still under-represented in senior positions and report promotion or hiring decisions are discriminatory, as well as lack of role models

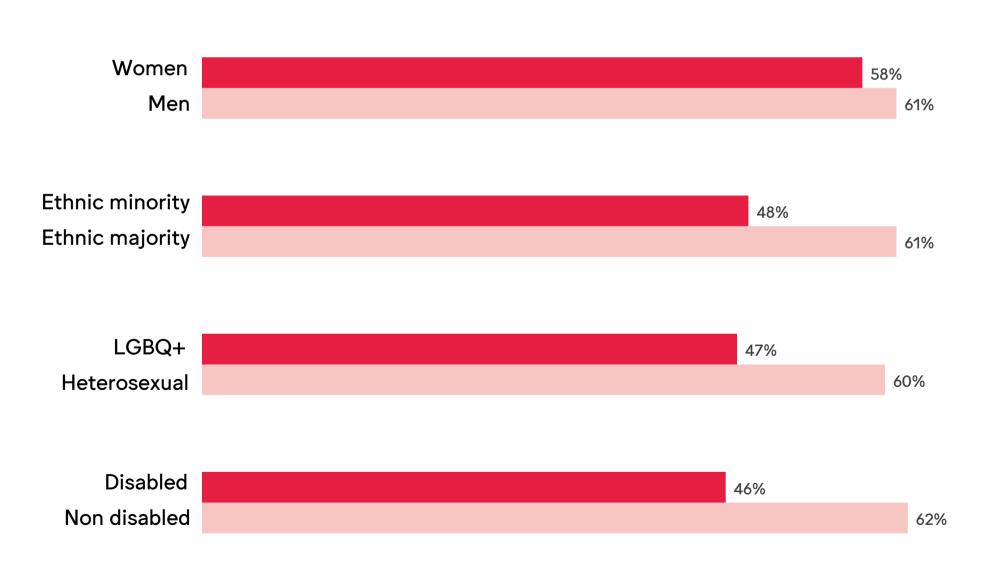
Do you believe that senior management do not discriminate when it comes to hiring and career advancements of those that report into them?

Those who answered 'yes', by group



Do you see people like yourself in senior positions?

Those who answered 'yes', by group



Mental health

Gender

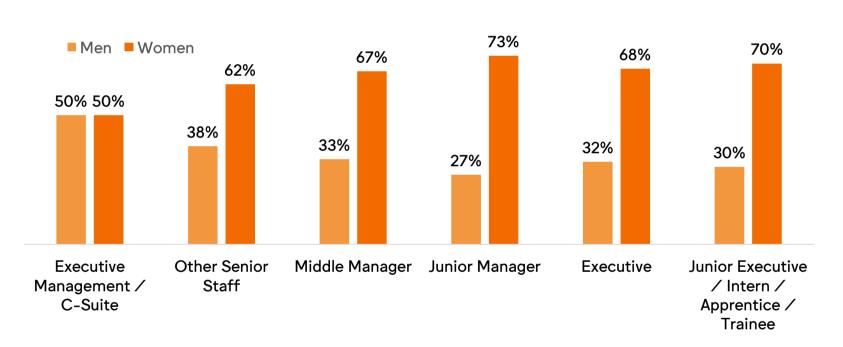
Acknowledgements

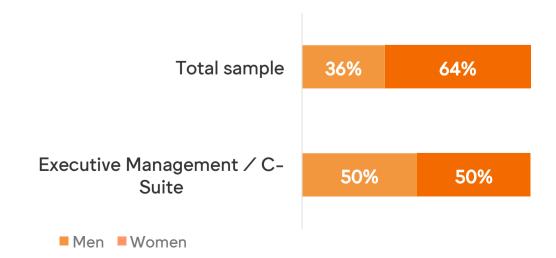
Women may feel almost equally to men that their company is taking active steps in being more diverse and inclusive at a global level. Nevertheless, women are still under-represented at the most senior levels of industry, with male respondents twice more likely to be in C-Suite positions.

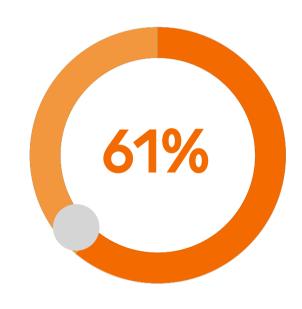
People living the worst experiences

%Men vs Women by seniority levels (global averages)

Executive summary Methodology







Inclusion Score for Women versus 69% for Men
No change since 2021

Gender

Ethnicity



33%

1 in 3 agree their company provides equal pay for equal work, versus 1 in 2 men (47%).

23%

of women feel that gender hinders your career



36%

of women who took parental leave in the last 5 years said this disadvantaged their career versus 8% of men

People living the worst experiences

Gender Ethnicity Sexual orientation

Disability

Mental health

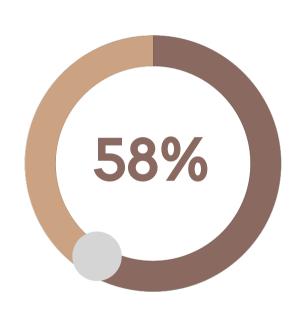
Ethnicity

Generally, ethnic minorities report greater discrimination, more negative behaviours in the workplace and less sense of belonging and are under-represented, particularly at more senior levels.

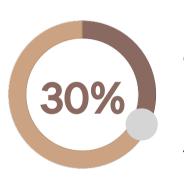


of ethnic minority respondents compared to 61% of their ethnic majority counterparts agree that there are people like them in senior positions.

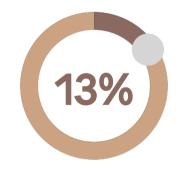
Ethnic minorities are twice as likely to leave the industry due to a lack of inclusion and/or discrimination they've experienced



Inclusion Score for Ethnic minority versus 64% for Ethnic majority



Of ethnic minority respondents felt that ethnicity hinders one's career (versus 13% ethnic majority)



Of ethnic minority respondents report experiencing discrimination based on their race/ethnicity

A world of differences People living the worst experiences

Gender

Ethnicity

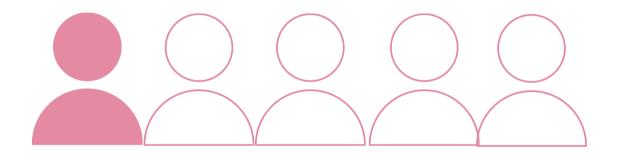
Sexual orientation

Disability

Mental health

Sexuality

While the number of LGBQ+ respondents increased since 2021, generally they continue to report a lower sense of inclusion; the Inclusion Index has dropped by 2% since 2021 and they report discrimination and more negative behaviours in the workplace.



1 in 5 survey respondents report being LGBQ+ vs 16% in 2021

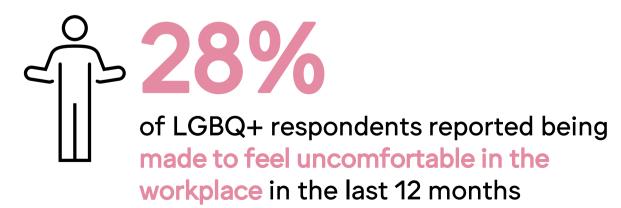


Inclusion Score for LGBQ+ versus 65% for heterosexual respondents

-2ppts since 2021



of LGBQ+ respondents agree that there are people like them in senior positions.



Executive summary Methodology

A world of differences

People living the worst experiences

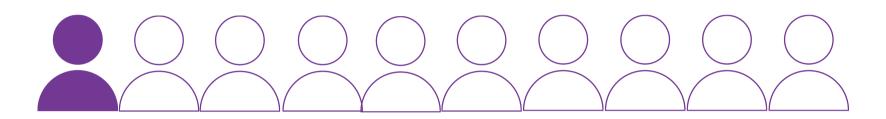
Gender

Disability

Mental health

Disability

Of all the groups, disabled respondents reported living the worst work experiences overall.

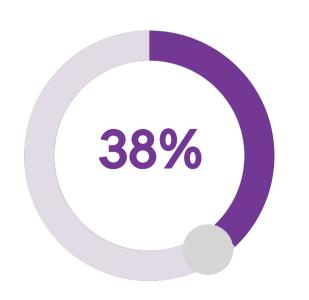


1 in 10 survey respondents report a disability

vs 7% in 2021, global benchmark: 15%



Inclusion Score for disabled respondents versus 67% for non-disabled



feel their disability status has hindered their career



report being bullied, undermined or harassed



agree that senior managers are fair when it comes to hiring or career advancements

People living the worst experiences

Gender Ethnicity Sexual orientation

Disability

Mental health

Mental health

Mental health is also an important concern with 42% respondents saying they feel stressed and anxious at work and 27% agreeing that "my work is having a negative physical impact on health and mental health". Overall, one in two say their company is open about mental health issues.

I am often very stressed at work - % agree



Italy: 52% agree

Netherlands: 26% agree

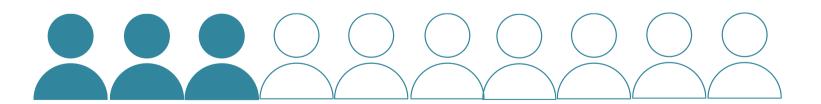
My workplace is open about mental health - % agree



Italy: 31% agree

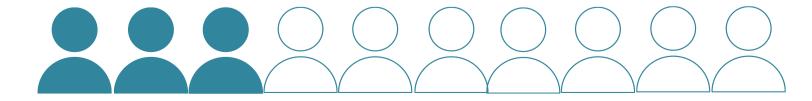
Philippines: 67% agree

My work is having a negative impact on my physical health



Global: 27% agree Poland: 42% agree Brazil: 18% agree

My work is having a negative impact on my mental health



Global: 27% agree Poland: 40% agree Finland: 17% agree

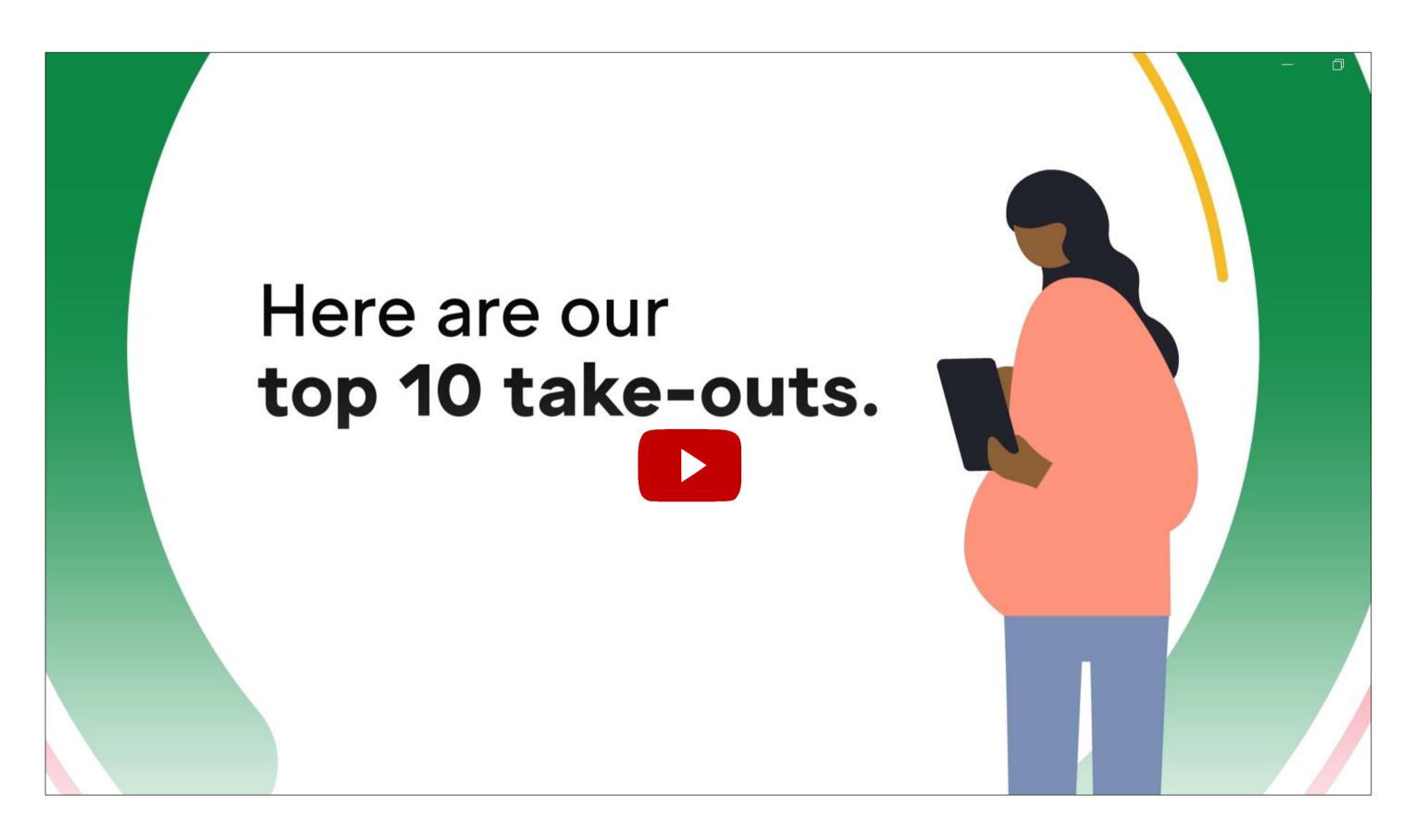
A world of differences People living the worst experiences

Gender Ethnicity Sexual orientation

Disability

Mental health

Our top 10 take-outs



People living the worst experiences

Gender Ethnicity

Sexual orientation

Disability

Mental health

Appendix

Kantar is able to calculate an inclusion score on the basis of asking questions about people's sense of belonging, the absence of discrimination and presence of negative behaviours. This allows Kantar to benchmark every market against the global average and to compare our industry's performance against benchmarks from other industries. These questions are:

Company sense of belonging:

How strongly do you agree or disagree with these statements?

- I feel like I belong at my company.
- I am valued and essential part of my direct team.
- I am valued and essential part of my company.
- I am emotionally and socially supported at work.
- My unique attributes, characteristics, skills, experience and background are valued in my company.
- Most employees in my company feel comfortable being themselves.
- Senior managers are fair when it comes to hiring or career advancements of those who report into them.
- I am provided with sufficient support to develop my skills and progress my career.

Presence of negative behaviour:

Have you experienced any of the following within the last 12 months at your company?

Yes/No

- Unfairly spoken over or not listened to in meetings.
- Learning opportunities or progress restricted by senior colleagues.
- Undervalued compared to colleagues of equal competence.
- People taking sole credit for shared efforts.
- Bullied or undermined in anyway.
- Physical harassment or violence.
- Exclusion from events or activities.
- Made to feel uncomfortable in the workplace.

Absence of discrimination:

At your company, have you personally experienced negative discrimination in the following areas?

Yes/No

- Age
- Gender
- Family responsibilities
- Race
- Religion
- Disability status
- Sexual orientation
- Apperance
- Social background



World Federation of Advertisers
London, Brussels, Singapore, New York
wfanet.org

DEI@wfanet.org

+32 2 502 57 40

twitter @wfamarketers
youtube.com/wfamarketers
linkedin.com/company/wfa